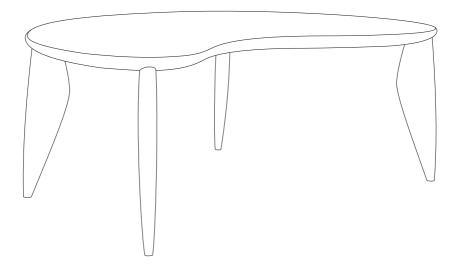
Feve Coffee Table

Assembly manual

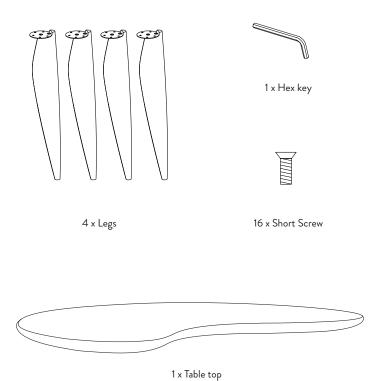





Box Content

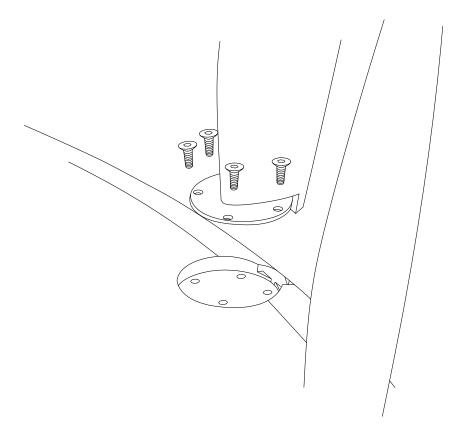
Assembly Process



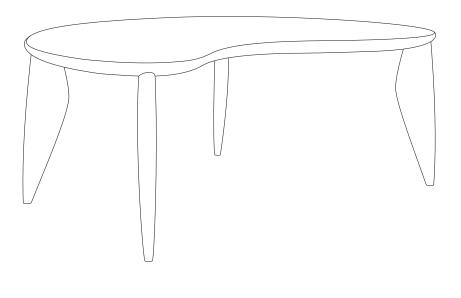




Lay the table top on a blanket and mount all four legs.



Screw four short screws for each leg. Repeat the process until all four legs are fixed to the table top. (TIP: Wait until all four screws are partially fixed to the table top before tightening them.)



Flip the Feve Coffee Table.

